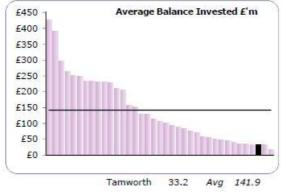
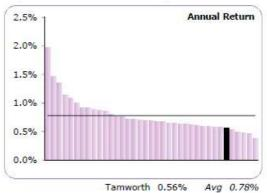
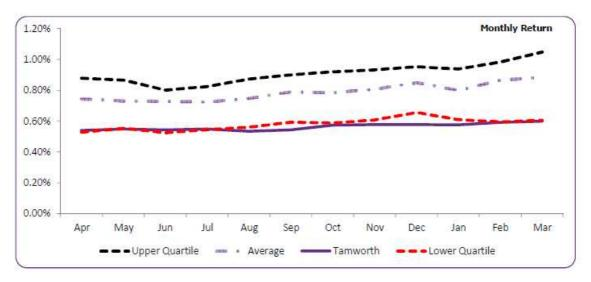
COMBINED INVESTMENTS (excluding impaired investments)







	April	May	June	July	Aug	Sept	Oct	Nov	Dec	Jan	Feb	March	Year
Av Bal E'm	31.64	31.39	31.88	32.70	33.37	34.08	34.17	33.45	34.36	34.78	33.50	33.09	33.20
Earned £'k	14.0	14.6	14.2	15.2	15.1	15.2	16.6	15.9	16.8	17.0	15.2	16.8	186.8
Upper Quartile	0.88%	0.87%	0.80%	0.82%	0.87%	0.90%	0.92%	0.93%	0.95%	0.94%	0.99%	1.05%	0.88%
Average	0.74%	0.73%	0.73%	0.73%	0.75%	0.79%	0.79%	0.81%	0.85%	0.80%	0.87%	0.88%	0.78%
% Return	0.54%	0.55%	0.54%	0.55%	0.53%	0.54%	0.57%	0.58%	0.58%	0.57%	0.59%	0.60%	0.56%
Lower Quartile	0.53%	0.55%	0.53%	0.55%	0.56%	0.59%	0.59%	0.61%	0.66%	0.61%	0.60%	0.61%	0.59%
% Diff from Av	-0.20%	-0.18%	-0.19%	-0.18%	-0.21%	-0.25%	-0.21%	-0.23%	-0.27%	-0.22%	-0.28%	-0.29%	

